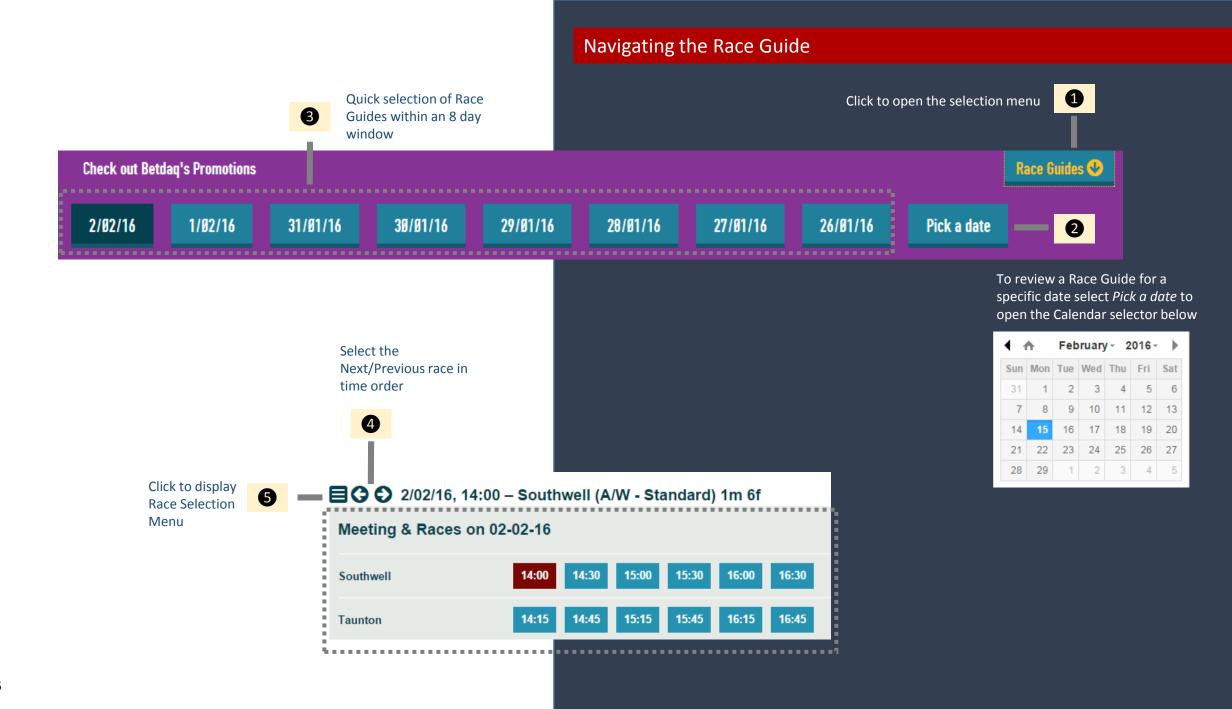
The Race Guide provides relevant race information for the casual and serious punter.

#### The Race Guides feature:

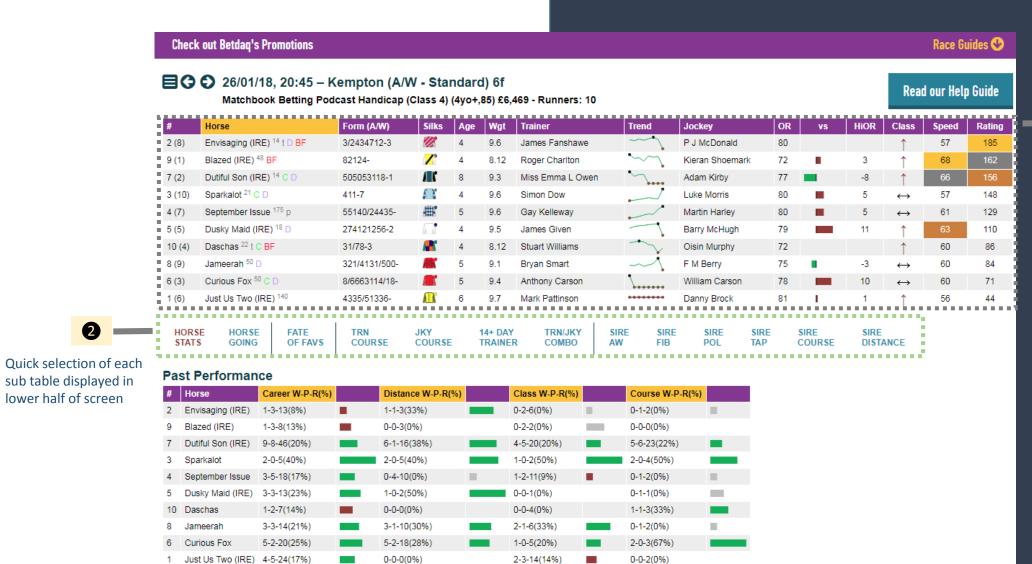
- Proform Ratings
- Identification of well handicapped horses
- Utilisation of sophisticated statistical techniques presented in a graphical form for ease of interpretation
- Summarised Trainer/Jockey course statistics and trends in easy to read tables
- Distance and Going preferences for horses and sires

# The Race Guide.

BETDAQ



#### Navigating the Race Guide



Main Race Guide table (Fixed)

2

lower half of screen

Latest Form for todays code (in brackets), down to 9th position, most recent right. Figures to the left of the "-" are last year

& (draw) 8

Saddle cloth

Race Silks (Roll over to enlarge)

#	Horse	Form (A/W)	Silks	Age	Wgt	Trainer	Trend
2 (8)	Envisaging (IRE) 14 t D BF	3/2434712-3	1	4	9.6	James Fanshawe	~~~
9 (1)	Blazed (IRE) 48 BF	82124-	<b>/</b> °	4	8.12	Roger Charlton	~~~
7 (2)	Dutiful Son (IRE) <sup>14</sup> C □	505053118-1	V K	8	9.3	Miss Emma L Owen	~
3 (10)	Sparkalot <sup>21</sup> C D	411-7		4	9.6	Simon Dow	
4 (7)	September Issue 175 p	55140/24435-	##	5	9.6	Gay Kelleway	^
5 (5)	Dusky Maid (IRE) 18 D	274121256-2		4	9.5	James Given	
10 (4)	Daschas <sup>22</sup> t C BF	31/78-3		4	8.12	Stuart Williams	
8 (9)	Jameerah <sup>50</sup> □	321/4131/500-	ASS.	5	9.1	Bryan Smart	~_\
6 (3)	Curious Fox <sup>50</sup> C D	8/6663114/18-		5	9.4	Anthony Carson	1
1 (6)	Just Us Two (IRE) 140	4335/51336-	ADX°	6	9.7	Mark Pattinson	

Trainer Horses Age, Weight Carried

Horse's name and country where the horses was not bred in the GB, days since last run in superscript, followed by colour coded abbreviations for :-

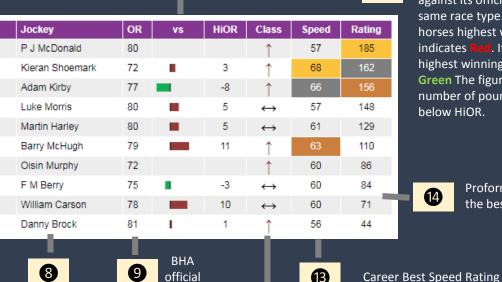
blinkers hood visor tongue

sheepskin cheek pieces eveshield

evecover strap beaten favourite 1<sup>st</sup> time headgear course winner, CD course and distance winner distance winner

WS wind surgery

To make the task of detecting patterns or key parameters easy, the race guides are unique in that they present important race information and statistical data visually



Indicates whether a horse is well handicapped against its official rating (OR) in a handicap of the same race type. If todays OR is higher than horses highest winning OR (HiOR) the chart indicates Red. If todays OR Is below the horses highest winning OR (HiOR) the chart indicates **Green** The figure to the right indicates the number of pounds the official rating is above or below HiOR.

Proform Rating. The table is ordered by the best to worst Proform Ratings

9 official rating

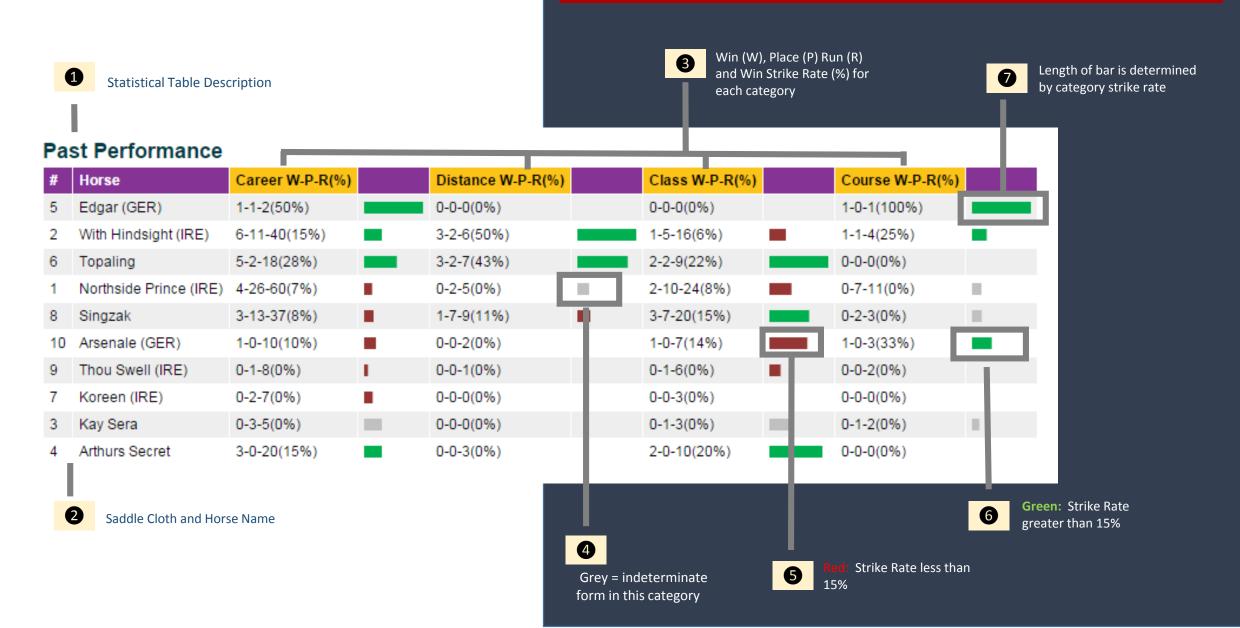
Jockey {allowance}

Indicates in a race of the same race type whether a horses is dropping in class ↓, running in the same class ⇔, or being raised In class † compared to its recent race.



Trainer trend: using the results of all the trainers runners over a 4 month period, a graphical trend of the trainers A/E (actual verses expected) statistic is plotted over this time period. A black dot indicates the trainers highest A/E, red dot indicates the trainers lowest A/E

The Past Performance grid summarises each horses record based on Win/Run percentage strike rate under the categories below.



The Horse Form on Going Statistics Grid details each horse's performance on different goings logically grouped together. Length of bar is determine Win (W), Place (P) Run (R) by category strike rate and Win Strike Rate (%) for Statistical Table Description each category Horse Form on Going Statistics All Weather W-P-R(%) Horse Tapeta W-P-R(%) Polytrack W-P-R(%) Fibresand W-P-R(%) Edgar (GER) 1-1-2(50%) 0-1-1(0%) 0-0-0(0%) 1-0-1(100%) 2-2-16(13%) 1-1-4(25%) With Hindsight (IRE) 5-3-24(21%) 2-0-4(50%) Topaling 5-2-14(36%) 3-2-7(43%) 2-0-7(29%) 0-0-0(0%) Northside Prince (IRE) 0-7-11(0%) 0-0-0(0%) 0-0-0(0%) 0-7-11(0%) Singzak 2-8-13(15%) 0-0-0(0%) 2-6-10(20%) 0-2-3(0%) 10 Arsenale (GER) 1-0-5(20%) 0-0-1(0%) 0-0-1(0%) 1-0-3(33%) 0-1-4(0%) 0-0-0(0%) 0-0-2(0%) Thou Swell (IRE) 0-1-2(0%) Koreen (IRE) 0-2-6(0%) 0-0-0(0%) 0-2-6(0%) 0-0-0(0%) Kay Sera 0-3-5(0%) 0-0-1(0%) 0-2-2(0%) 0-1-2(0%) 0-0-3(0%) 0-0-2(0%) 0-0-1(0%) 0-0-0(0%) Arthurs Secret 4 2 6 6 Grey = indeterminate **Green:** Strike Rate greater than 15% Strike Rate less Saddle Cloth and Horse Name form in this category than 15%

The table below details the course record of the trainer in the last 5 years. The layout is used throughout race guide to also display stats for Jockey, Trainer and Jockey Combination form and Sire related statistics.

Statistical Table Description

#### Trainer Course Statistics

Win (W), Place (P), Run (R) and Win Strike Rate (%) for Trainer/lockey Tables Time Period = 5 years

110	iniei Course Sta	เมอนเออ	I rainer/Jo	Trainer/Jockey Tables, Time Period = 5 years						
#	Horse	Trainer	W-P-R (%)	Ехр	A/E	5 Year Course	Chi			
5	Edgar (GER)	David Bridgwater	1-0-10 (10%)	0.6	1.6	*****	-			
2	With Hindsight (IRE)	Steve Gollings	2-3-11 (18%)	1.3	1.5		-			
1	Northside Prince (IRE)	Alan Swinbank	33-31-147 (22%)	24.5	1.3	***	3.52			
7	Koreen (IRE)	John Berry	1-0-9 (11%)	8.0	1.2	•	-			
10	Arsenale (GER)	Michael Appleby	97-141-537 (18%)	93.8	1.0		0.13			
9	Thou Swell (IRE)	Shaun Harris	7-19-131 (5%)	7.3	1.0		0.01			
8	Singzak	David C Griffiths	7-28-109 (6%)	12.4	0.6	••••	2.66			
4	Arthurs Secret	John Quinn	3-7-33 (9%)	5.0	0.6	••••	0.96			
3	Kay Sera	Tony Newcombe	1-5-26 (4%)	2.5	0.4	•••••	-			
6	Topaling	Mark H Tompkins	1-9-37 (3%)	4.2	0.2	•••••	-			
1		1		_	4					
		8			6					



"Chi" helps you determine if a sequence of events was due to chance or due to a deterministic set of circumstances. The higher the better.

Saddle Cloth and Horse Name

2

Trainer or Jockey Name, Sire Name Exp – Expected winners: statistically derived from the probability of the winners (w)

A/E: a ratio of (a)ctual winners verses (e)xpected winners. A/E provides a good indicator of whether a statistic is good or bad.

This table can be used to identify the form of the trainer over a period of 14 days, 28 days and 56 days.



Each trainers 14 day, 28 day and 56 day statistical record. (w)inners, (r)unners, strike rate (%), exp – expected winners, A/E – actual/expected: a ratio of (a)ctual winners verses (e)xpected

#### Trainer 14+ Day Statistics

#	Horse	Trainer	Trend	W-P-R (%)	Ехр	A/E	14 Day	W-P-R (%)	Ехр	A/E	28 Day	W-P-R (%)	Ехр	A/E	56 Day
5	Edgar (GER)	David Bridgwater		1-0-3 (33%)	0.3	3.9	********	2-0-9 (22%)	0.7	2.7	********	2-4-24 (8%)	1.8	1.1	•
1	Northside Prince (IRE)	Alan Swinbank	~~!	1-2-7 (14%)	0.6	1.8		1-3-14 (7%)	1.4	0.7	•••	3-7-30 (10%)	3.0	1.0	
9	Thou Swell (IRE)	Shaun Harris	~~~	1-2-11 (9%)	1.5	0.7	•••	1-5-22 (5%)	2.9	0.3	•••••	3-8-42 (7%)	4.4	0.7	•••
2	With Hindsight (IRE)	Steve Gollings	·	0-0-1 (0%)	0.0	0.0		0-0-4 (0%)	0.6	0.0		1-3-10 (10%)	1.8	0.5	••••
6	Topaling	Mark H Tompkins	•••••	0-1-3 (0%)	0.2	0.0		0-5-10 (0%)	1.3	0.0		0-6-11 (0%)	1.5	0.0	
8	Singzak	David C Griffiths		0-0-2 (0%)	0.3	0.0		1-0-6 (17%)	8.0	1.2	••	1-4-12 (8%)	1.9	0.5	••••
10	Arsenale (GER)	Michael Appleby	_	0-6-34 (0%)	2.6	0.0		3-11-69 (4%)	6.2	0.5	••••	12-34-167 (7%)	19.3	0.6	••••
3	Kay Sera	Tony Newcombe	•••••	0-0-3 (0%)	0.5	0.0		0-0-4 (0%)	0.6	0.0		0-2-11 (0%)	1.1	0.0	
7	Koreen (IRE)	John Berry	<b>\</b>	0-0-2 (0%)	0.1	0.0		0-0-5 (0%)	0.4	0.0		0-3-15 (0%)	1.3	0.0	
4	Arthurs Secret	John Quinn	~	0-3-5 (0%)	0.5	0.0		2-4-10 (20%)	1.6	1.2	••	2-4-20 (10%)	2.8	0.7	•••



2

Saddle Cloth and Horse Name

Trainer

Trainer trend: using the results of all the trainers runners over a 4 month period, a graphical trend of the trainers A/E (actual verses expected) statistic is plotted over this time period. A black dot indicates the trainers highest A/E, red dot indicates the trainers lowest A/E

Similar to the method used in the trainer/jockey statistics tables, the statistical performance of 1st and 2nd favourites are provided given the same race conditions.



In the example, 1st favourites perform 20 % above expected 2nd favourites perform 10% less than expected

#### **Fate of Favourites**

Fav	W-P-R (%)	Ехр	A/E		Chi
1st Fav	22-9-43 (51%)	18.9	1.2	••	0.9
2nd Fav	9-18-46 (20%)	9.6	0.9	•	0.04

#### Fate of Favourites and is a statistics due to luck?

"The CHI" table below provide a reference (not included in race guide) for this column found in other race guide tables

The stat will determine if a sequence of events was due to chance or due to a deterministic set of circumstance.


A CHI value which is greater than or equal to 3 would suggest that there is less than a 8% chance the statistic was down to pure luck.

## Chi Key

When expected winners < 5 (small sample), EXP and A/E are shown in red.

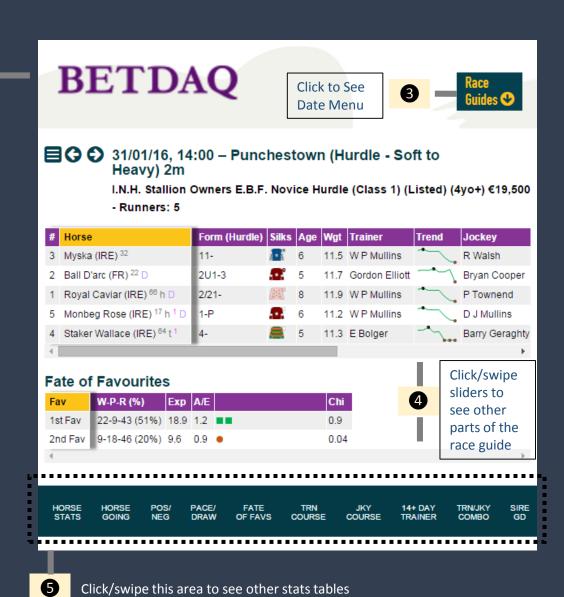
Chi	% chance due to luck
0.3	58.39%
1	31.73%
2	15.73%
3	8.33%
4	4.55%
5	2.53%
6	1.43%
> 6.5	< 1.08%

# The Race Guide is responsive to mobile/tablet devices.



Race Guide Navigation: Desktop vs. Mobile

Mobile View



# Warning

Betting can be very risky and users should only speculate with money that they can comfortably afford to lose, and should ensure that the risks involved are fully understood, seeking advice if necessary.

We seek to ensure our members enjoy their gaming experiencing in a safe and responsible environment.

We recognise that gambling can become a problem for a small minority of people and aim to minimise the negative impact of gambling and offer support to those in need.

### Responsible Gambling Information.

In order to assist our players in gambling responsibly we have provided the following features on <u>our site</u>.

- Customer driven deposit and stake limits
- Self-exclusion options
- Links to GamCare and other help organisations
- Self help information
- Information and tools to prevent underage access

#### Risk Disclosure and Disclaimer

The information contained in this document is intended for education and illustrative purposes and should not be construed as personal investment advice or recommendation.

You must obtain professional or specialist advice before taking, or refraining from, any action on the basis of the content in this document. Although we make reasonable efforts to update the information in this document, we make no representations, warranties or guarantees, whether express or implied, that the content on our site is accurate, complete or up-to-date.